Product data sheet

Connectors for medical applications

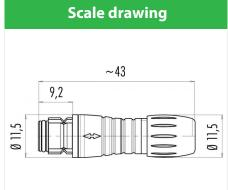


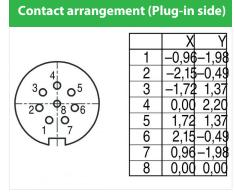
Product description Snap-In IP67 (subminiature) female cable connector, Contacts: 8, 3.0 - 5.0 mm, shielding is not possible, solder, IP67

Area Snap-In IP67 (subminiature) series 620

Order number 99 9226 450 08







You can find the component part drawing on the next page.

Technical data

General values

Connector design
Connector locking system
Termination
Wire gauge (mm)
Wire gauge (AWG)
Cable outlet
Upper limit temperature
Lower limit temperature
Customs tariff number
Packaging Unit

female cable connector snap solder max. 0.25 mm² max. 24 3.0 - 5.0 mm 85 °C - 25 °C 85369010 100

Electrical values

Rated current (40 °C) 1 A Rated voltage 63 V Rated impulse voltage 800 V Pollution degree Overvoltage category Ш Insulating material group $\geq 10^{10} \, \Omega$ Insulation resistance EMC compliance shielding is not possible Degree of protection Mechanical operation > 500 Mating cycles

Material

Contact material CuSn (bronze)
Contact plating Au (gold)
Contact body material PA (UL94 HB)
Housing material PA
REACH SVHC CAS 7439-92-1 (Lead)

Product data sheet

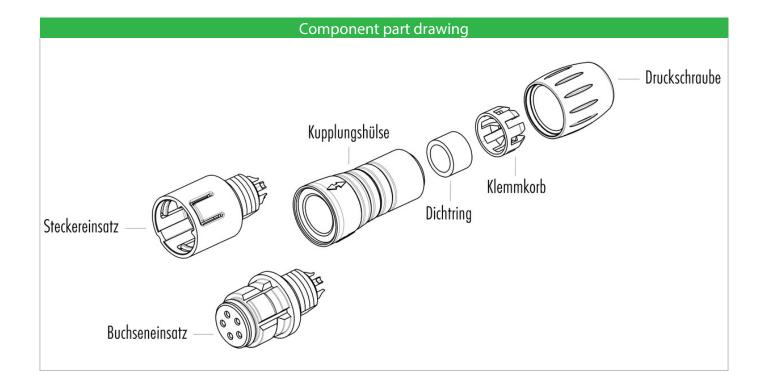
Connectors for medical applications



Product description Snap-In IP67 (subminiature) female cable connector, Contacts: 8, 3.0 - 5.0 mm, shielding is not possible, solder, IP67

Area Snap-In IP67 (subminiature) series 620

Order number 99 9226 450 08



Product data sheet

Connectors for medical applications



Product description Snap-In IP67 (subminiature) female cable connector, Contacts: 8, 3.0 - 5.0 mm, shielding is not possible, solder, IP67

Area Snap-In IP67 (subminiature) series 620

Order number 99 9226 450 08

Security notices

The connectors are designed for use in plant, control system and electrical equipment. The end user is responsible for checking whether the connectors are suitable for use in other applications.

Connectors with degree of protection IP 67 and IP 68 are not suitable for use under water. When used outdoors, the connectors must be separately protected against corrosion. For further information about IP degrees of protection refer to 'Technical support' in the Download Centre.